### MR2 BLOW-OFF VALVE ADAPTOR INSTRUCTIONS

#### IMPORTANT NOTES ON FITTING YOUR MR2 BOV ADAPTOR

Turbosmart recommends that your Blow Off Valve (BOV) and Adaptor kit is fitted by an appropriately qualified technician.

#### ADAPTOR KIT CONTENTS

Please check that the following items have been provided in your MR2 Adaptor Kit.

Quantity	Description	Use
1	MR2 adaptor	Designed to fit your Toyota MR2
1	29mm blanking plug	To blank off the factory plumb back hose
1	40mm hose clamp	Secures the factory plumb back hose to the blanking plug or BOV plumb back fitting
1	5mm spring clamp	Secures the vacuum/boost hose to the Turbosmart BOV


Note: This MR2 Adaptor readily accepts the following Turbosmart BOVs:

Blow Off Valve Name	Part No.
Blow-off Valve - Vee Port	FG-BOV-002VP
Blow-off Valve - Supersonic	FG-BOV-003SS
Blow-off Valve - Megasonic	FG-BOV-003MS
Blow-off Valve - Plumb Back	FG-BOV-003PB29
Blow-off Valve - Dual Port	FG-BOV-003DP29


#### FITTING YOUR BOV MR2 ADAPTOR

**Note:** Please thoroughly read and understand both these instructions and the fitting instructions supplied with your BOV before commencing this installation.

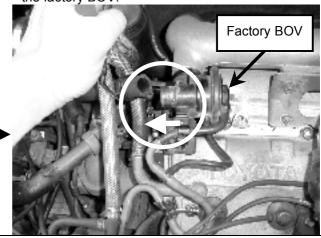
Step 1. Locate the factory BOV.




**Step 3.** Disconnect the two vacuum/boost lines from the factory BOV.



**Step 2.** Disconnect the factory plumb back hose from the factory BOV.




**Step 4.** Using a 12mm socket or spanner, loosen the factory bolt securing the factory BOV to the pipe flange.






## MR2 BLOW-OFF VALVE ADAPTOR INSTRUCTIONS


Step 5. Remove the factory BOV.



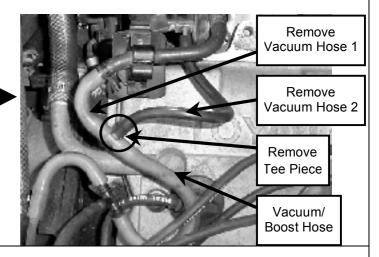
**Step 7.** Remove the O-ring on the flange of the factory BOV and install it to the flange of the MR2 adaptor. **If you are installing either a Dual Port or Plumb Back BOV, go to Step 12.** 




**Step 9.** Install your Turbosmart BOV onto the MR2 Adaptor by following the instructions included with the BOV.



**Step 6.** Remove the two vacuum hoses and tee piece connected to the vacuum/boost line.



**Step 8.** Using the blanking plug supplied, blank off the factory plumb back hose. Secure the blank with the 40mm hose clamp supplied using a 7mm socket.




**Step 10.** Install the BOV and MR2 adaptor assembly, secure the adaptor with the factory bolt using a 12mm socket or wrench.





## MR2 BLOW-OFF VALVE ADAPTOR INSTRUCTIONS

Step 11. Connect the factory vacuum/boost hose to the Turbosmart BOV fitting. Secure the fitting with the 5mm spring clamp supplied. Your installation is complete.



Step 13. Install the BOV and MR2 adaptor assembly, secure the adaptor with the factory bolt using a 12mm socket or wrench.




Step 15. Connect the factory vacuum/boost hose to the Turbosmart BOV fitting. Secure the fitting with the 5mm spring clamp supplied. Your installation is complete.




### Plumb-back installation (continued from Step 7)

Step 12. Install your Turbosmart BOV onto the MR2 Adaptor by following the instructions included with the BOV.



Step 14. Connect the factory plumb back hose to the BOV plumb back fitting and secure the plumb back hose with the 40mm hose clamp supplied.



## TROUBLE SHOOTING

The following points should be checked if you find that your engine is dipping below normal idle, stalling or if the BOV is functioning poorly. Please note the following checks will cure 99% of problems experienced with fitting your BOV.

- Check that the O-ring on the base of the BOV is fitted correctly and is in good condition.
- Ensure that the grub screws and lock-nuts are tightened on the BOV adaptor.
- Ensure the factory O-ring is installed on the MR2 adaptor.
- Ensure the factory plumb back hose is secured to the BOV plumb back fitting or blanked off with the blanking plug supplied.
- Ensure the 40mm hose clamp is tightened over the plumb back hose.
- Ensure the spring clamp is secured on the silicon hose and BOV.
- Re-adjust the setting of your BOV. Please refer to your BOV fitting instructions for further information.

Turbosmart warrants its products to be free from faults or defects for the life of the product.

Subject to Turbosmart trading terms and conditions

Incorrect use of this product may result in damage to your vehicle. Failure to observe any notes or recommendations may result in incorrect use of this product. This product is intended for use in off-road racing only. Turbosmart will accept no responsibility for the incorrect use of this product.

Turbosmart will not be held responsible for any damage caused to property or person, directly or indirectly related to the use of any Turbosmart products.

PART NUMBER

## MR2 BLOW-OFF VALVE ADAPTOR INSTRUCTIONS

# THE TURBOSMART PLEDGE

DO NOT USE ANY TURBOSMART PRODUCT UNTIL YOU HAVE CAREFULLY READ AND UNDERSTOOD THE FOLLOWING AGREEMENT.

Please call if you have any questions or do not understand this agreement. Refer to our brochure, website or catalogue for terms and conditions and further information regarding your product. Turbosmart appreciates your business and pride ourselves on our customer service. We are always happy to offer you advice and will provide you with help in any way we can. The purpose of this agreement is to avoid any problems or hard feelings.

We sometimes make mistakes, as do our dealers, distributors and suppliers. Even customers can sometimes order the wrong parts. Do not use, modify, install, trial assemble, nick, drop, scratch or adjust any part until you first check for any damage. Damage must be reported immediately. NO EXCEPTIONS. If there are any components missing please contact your authorised reseller immediately upon receipt of your shipment. Missing components must be reported within five (5) business days of receipt. Parts returned for any reason MUST BE IN RESALABLE CONDITION. It is YOUR responsibility, "THE CUSTOMER" to carefully package any returns to avoid shipping damage. Insurance is highly recommended. Credit cannot be issued for damaged goods.

Turbosmart Pty Ltd warranties the quality of the products it designs and manufactures to be free of defects in material and workmanship. This limited warranty is extended only to the original purchaser and may not be transferred or assigned. This limited warranty applies to any product, which after careful inspection by Turbosmart Pty Ltd, after receipt of the product from our authorised reseller, is found to have a defect in either material or workmanship. Any modifications to the product will void any and all warranties and will not be exchanged. Before installation, check new car warranty. Turbosmart Pty Ltd is not responsible for voiding any original manufactures warranty.

All warranty claims must be returned to the authorised reseller, you must return the product and sales receipt, at your own expense, accompanied by a letter stating the reason for the claim. Proof of purchase must be provided with any warranty claim and will be verified with the authorised reseller from which the product was purchased.

If all the above procedures are followed, and the product is found to be defective in either workmanship or material, Turbosmart Pty Ltd shall either repair or replace the product, at its sole discretion, and sole cost. This limited warranty does not cover or apply to any personal injury, labour charges or any other incidental costs or damages caused by the defective product. The individual purchaser acknowledges and agrees that the disclaimer of any liability for personal injury is a material term for this agreement and the individual purchaser agrees to indemnify Turbosmart Pty Ltd and to hold Turbosmart Pty Ltd harmless for any claim related to the item of the equipment purchased. Under no circumstances will Turbosmart Pty Ltd be liable for any damages or expenses by reason of use or sale of any such equipment.

THIS LIMITED WARRANTY IS THE ONLY EXPRESS WARRANTY, WHICH APPLIES TO TURBOSMART PTY LTD PRODUCT AS EXPRESSLY GIVEN IN LIEU OF ANY OTHER WARRANTY EXPRESSED OR IMPLIED, INCLUDING THAT OF MERCHANTABILITY. ANY IMPLIED WARRANTY INCLUDING THAT OF MERCHANTABILITY AND/OR FITNESS FOR A PARTICCULAR PURPOSE IS HEREBY LIMITED BY THE SAME TERMS AND TIME LIMITATIONS SET FORTH IN THIS LIMITED EXPRESS WARRANTY AND OTHERWISE EXCLUDED.

EXCEPT FOR THOSE OBLIGATIONS ASSUMED HEREIN, TURBOSMART PTY LTD ASSUMES NO OTHER OBLIGATIONS IN CONNECTION WITH THE SALE OF ITS PRODUCTS.

IN THE EVENT THAT THE INDIVIUDAL PURCHASER DOES NOT AGREE WITH THIS AGREEMENT THE BUYER MAY PROMPTLY RETURN THIS PRODUCT, IN A NEW AND UN-USED CONDITION, WITH A DATED PROOF OF PURCHASE, TO THE PLACE OF PURCHASE WITHIN SIXTY (60) DAYS FROM THE DATE OF PURCHASE FOR A FULL REFUND.

THE INSTALLATION OF THIS PRODUCT INDICATES THAT THE INDIVIDUAL PURCHASER HAS READ AND UNDERSTOOD THIS AGREEMENT AND ACCEPTS ITS TERMS AND CONDITIONS.

Happy motoring!

The Turbosmart Team.