



IMPORTANT NOTES ON FITTING YOUR 200SX BOV ADAPTOR

Turbosmart recommends that your Blow Off Valve (BOV) and Adaptor kit is fitted by an appropriately qualified technician.

ADAPTOR KIT CONTENTS

Please check that the following items have been provided in your 200SX Adaptor Kit.

Quantity	Description	Use
1	200SX adaptor pipe	Joining pipe from turbo outlet to the intercooler
1	50.8mm ID Silicon hose coupler	Joins 200SX adaptor to turbo outlet and the intercooler
1	29mm Blank	Blanks off the factory plumb back hose
1	Blank-off assembly	Blanks off the factory BOV return pipe
2	40mm constant tension hose clamps	Secures the blank off assembly to the factory BOV return pipe and the 29mm blank to the factory plumb back hose
3	60mm constant tension hose clamps	Secures the hose couplers connecting the 200SX adaptor to factory pipes
1	1500mm of 5mm ID Silicon hose, preassembled with reducer	Connects the factory vacuum/boost line to the Turbosmart BOV
1	5mm hose spring clamp	Secures the 5mm Silicon hose over the Turbosmart BOV and reducer
1	6mm hose clamp	Secures the factory vacuum/boost line to the reducer

Note: This 200SX Adaptor readily accepts the following Turbosmart BOVs:

Blow Off Valve Name	Part No.
Blow-off Valve - Vee Port	FG-BOV-002VP
Blow-off Valve - Supersonic	FG-BOV-003SS
Blow-off Valve - Megasonic	FG-BOV-003MS
Blow-off Valve - Plumb Back **	FG-BOV-003PB
Blow-off Valve - Dual Port **	FG-BOV-003DP

** Plumb back kit is required to connect Plumb Back and Dual Port fittings back to the intake, part # FG-ADM-200SXPBK

FITTING YOUR BOV 200SX ADAPTOR

Note: Please thoroughly read and understand both these instructions and the fitting instructions supplied with your BOV before commencing this installation.




Step 2. Loosen the top hose clamp on the factory intercooler pipe.







Step 3. Loosen the bottom hose clamp on the factory intercooler pipe. Remove the factory intercooler pipe.




Step 5. Use two of the supplied 60mm constant tension hose clamps to secure the Silicon hose coupler over the turbo outlet and the 200SX Adaptor pipe. Tighten the hose clamps with a 7mm socket or screwdriver.



Step 7. Locate the Factory BOV under the fuse box on the left hand side of the engine bay. Disconnect the factory vacuum/boost line.

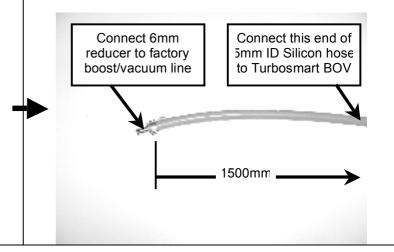
Step 4. Fit the Silicon hose coupler over the top of the 200SX adaptor and connect the two ends onto the factory pipes with the BOV mounting pointing towards the rear of the engine.



Step 6. Use the remaining 60mm constant tension hose clamp supplied to secure the intercooler pipe to the 200SX Adaptor pipe. Tighten the hose clamp with a 7mm socket or screwdriver.



Step 8. Take the pre-assembled 5mm ID Silicon hose & reducer and connect the assembly as shown below.

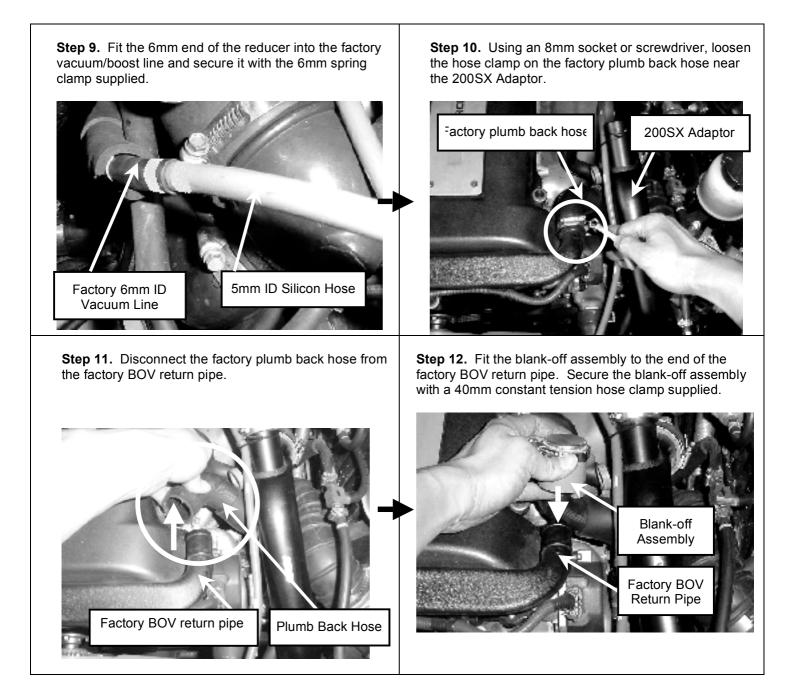


















Step 13. Blank off the end of the factory plumb back hose with the remaining 29mm blank and secure it with the remaining 40mm constant tension hose clamp.



Step 14. Install your Turbosmart BOV onto the 200SX Adaptor by following the instructions included with the BOV.



Step 15. Attach the free end of the 5mm ID Silicon hose to the Turbosmart BOV fitting. Secure the fitting with the remaining 5mm hose spring clamp supplied.



If you are installing a Vee Port, Supersonic or Megasonic BOV, your installation is complete. To install a Plumb-Back or Dual Port BOV you will need a Plumb-Back Kit, Turbosmart part no. FG-ADM-200SXPBK

TROUBLE SHOOTING

The following points should be checked if you find that your engine is dipping below normal idle, stalling or if the BOV is functioning poorly. Please note the following checks will cure 99% of problems experienced with fitting your BOV.

- Check that the O-ring on the base of the BOV is fitted correctly and is in good condition.
- Ensure that the grub screws and lock-nuts are tightened on the BOV adaptor pipe.
- Ensure the 60mm hose clamps are tightened over the Silicon hose coupler joining the turbo outlet and the BOV adaptor pipe.
- Ensure the 60mm hose clamp is tightened over the intercooler pipe and the BOV adaptor pipe.
- Ensure the factory plumb back hoses are blanked and secured with the 50mm hose clamps supplied.
- Ensure the spring clamps are secured on silicon hoses and fittings.
- Re-adjust the setting of your BOV. Please refer to your BOV fitting instructions for further information.

Warranty

Turbosmart warrants its products to be free from faults or defects for the life of the product. * * Subject to Turbosmart trading terms and conditions

Warning!

Incorrect use of this product may result in damage to your vehicle. Failure to observe any notes or recommendations may result in incorrect use of this product. This product is intended for use in off-road racing only. Turbosmart will accept no responsibility for the incorrect use of this product. Disclaimer!

Turbosmart will not be held responsible for any damage caused to property or person, directly or indirectly related to the use of any Turbosmart products





THE TURBOSMART PLEDGE

DO NOT USE ANY TURBOSMART PRODUCT UNTIL YOU HAVE CAREFULLY READ AND UNDERSTOOD THE FOLLOWING AGREEMENT.

Please call if you have any questions or do not understand this agreement. Refer to our brochure, website or catalogue for terms and conditions and further information regarding your product. Turbosmart appreciates your business and pride ourselves on our customer service. We are always happy to offer you advice and will provide you with help in any way we can. The purpose of this agreement is to avoid any problems or hard feelings.

We sometimes make mistakes, as do our dealers, distributors and suppliers. Even customers can sometimes order the wrong parts. Do not use, modify, install, trial assemble, nick, drop, scratch or adjust any part until you first check for any damage. Damage must be reported immediately. NO EXCEPTIONS. If there are any components missing please contact your authorised reseller immediately upon receipt of your shipment. Missing components must be reported within five (5) business days of receipt. Parts returned for any reason MUST BE IN RESALABLE CONDITION. It is YOUR responsibility, "THE CUSTOMER" to carefully package any returns to avoid shipping damage. Insurance is highly recommended. Credit cannot be issued for damaged goods.

Turbosmart Pty Ltd warranties the quality of the products it designs and manufactures to be free of defects in material and workmanship. This limited warranty is extended only to the original purchaser and may not be transferred or assigned. This limited warranty applies to any product, which after careful inspection by Turbosmart Pty Ltd, after receipt of the product from our authorised reseller, is found to have a defect in either material or workmanship. Any modifications to the product will void any and all warranties and will not be exchanged. Before installation, check new car warranty. Turbosmart Pty Ltd is not responsible for voiding any original manufactures warranty.

All warranty claims must be returned to the authorised reseller, you must return the product and sales receipt, at your own expense, accompanied by a letter stating the reason for the claim. Proof of purchase must be provided with any warranty claim and will be verified with the authorised reseller from which the product was purchased.

If all the above procedures are followed, and the product is found to be defective in either workmanship or material, Turbosmart Pty Ltd shall either repair or replace the product, at its sole discretion, and sole cost. This limited warranty does not cover or apply to any personal injury, labour charges or any other incidental costs or damages caused by the defective product. The individual purchaser acknowledges and agrees that the disclaimer of any liability for personal injury is a material term for this agreement and the individual purchaser agrees to indemnify Turbosmart Pty Ltd and to hold Turbosmart Pty Ltd harmless for any claim related to the item of the equipment purchased. Under no circumstances will Turbosmart Pty Ltd be liable for any damages or expenses by reason of use or sale of any such equipment.

THIS LIMITED WARRANTY IS THE ONLY EXPRESS WARRANTY, WHICH APPLIES TO TURBOSMART PTY LTD PRODUCT AS EXPRESSLY GIVEN IN LIEU OF ANY OTHER WARRANTY EXPRESSED OR IMPLIED, INCLUDING THAT OF MERCHANTABILITY. ANY IMPLIED WARRANTY INCLUDING THAT OF MERCHANTABILITY AND/OR FITNESS FOR A PARTICCULAR PURPOSE IS HEREBY LIMITED BY THE SAME TERMS AND TIME LIMITATIONS SET FORTH IN THIS LIMITED EXPRESS WARRANTY AND OTHERWISE EXCLUDED.

EXCEPT FOR THOSE OBLIGATIONS ASSUMED HEREIN, TURBOSMART PTY LTD ASSUMES NO OTHER OBLIGATIONS IN CONNECTION WITH THE SALE OF ITS PRODUCTS.

IN THE EVENT THAT THE INDIVIUDAL PURCHASER DOES NOT AGREE WITH THIS AGREEMENT THE BUYER MAY PROMPTLY RETURN THIS PRODUCT, IN A NEW AND UN-USED CONDITION, WITH A DATED PROOF OF PURCHASE, TO THE PLACE OF PURCHASE WITHIN SIXTY (60) DAYS FROM THE DATE OF PURCHASE FOR A FULL REFUND.

THE INSTALLATION OF THIS PRODUCT INDICATES THAT THE INDIVIDUAL PURCHASER HAS READ AND UNDERSTOOD THIS AGREEMENT AND ACCEPTS ITS TERMS AND CONDITIONS.

Happy motoring!

The Turbosmart Team.